

Dashboards Constructor



Big Data Software Operations System

Dashboard Constructor represents a paradigm shift in customizable, white label solutions, empowering businesses to effortlessly create visually striking and interactive dashboards tailored precisely to their requirements. Its intuitive interface and robust functionalities ensure the seamless delivery of data-driven insights, fundamentally transforming the visualization and utilization of information.

This project amalgamates three foundational **Deep Knowledge Group** initiatives:

- Firstly, it encompasses the comprehensive collection of Big Data from Dashboard Projects.
- Secondly, it incorporates a flexible, no-code approach to visualization composition akin to Dashboard Constructor.
- Lastly, it integrates the interactive visualization of intricate datasets, including interactive Mind Maps. This convergence establishes it as an all-encompassing solution for large-scale data visualization.

Continual integration of custom-diagram visualizations, aligned with specific data types, significantly enhances its adaptability and usability. Furthermore, the extraction and integration of selected visual components from dashboards into the platform serve to augment its suite of features.



Advanced Visualization. Dashboards Constructor





Key Features

Enables the creation of tailored and personalized analytical dashboards in a matter of minutes

All features that are available on other dashboards are already enabled

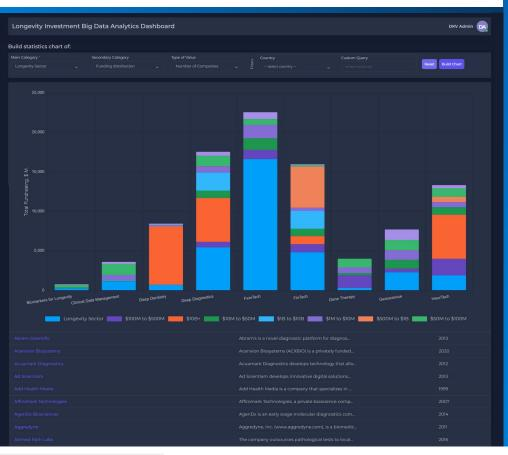
Save time and money on analyst training with a low-code solution

You are the one who decides purchase a white label solution or
request creation-on-demand

Deep Knowledge Group 3

A

Advanced Visualization. Interactive Chart Builder

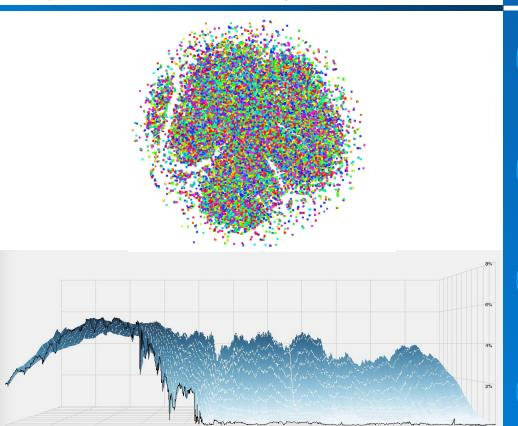


Key Features

- Interactive market coverage
- Custom queries for maximum personalization of industry outlook
- 50,000+ represented entities
- 5+ entity layers types

Advanced Visualisation. Three.Js Implementation for Diagrams Constructor

Key Features



P Personalized approach for data visualization

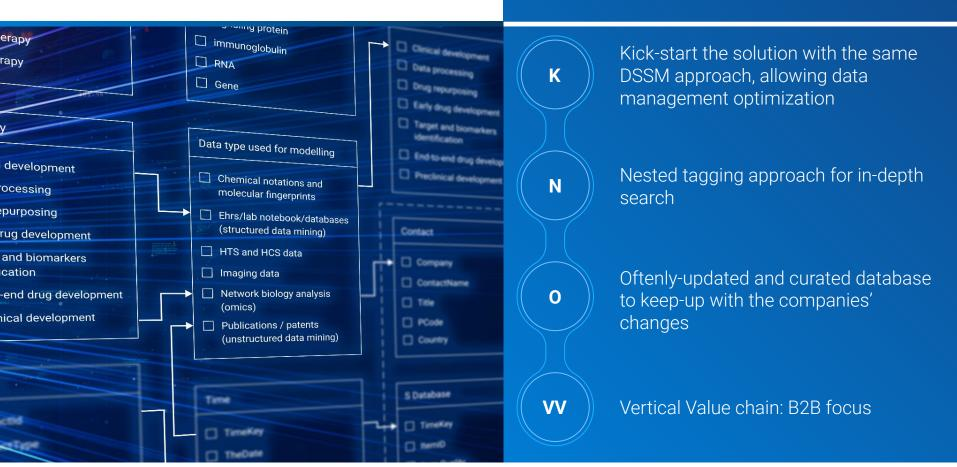
Less time – more results. Achieve your goals with a low-code solution

All features and visualization approaches in one place

Your vision = our solution. Analyse, present and pitch without limits

Services and Solutions Database

How?



The Operational Framework of Dashboard Constructor Entails:

Effortlessly connect to your existing systems and data sources with minimal setup

Tailor dashboards to reflect your brand for a cohesive visual identity

Create interactive dashboards effortlessly using our drag-and-drop interface

Generate actionable insights using advanced algorithms, presented in engaging formats

Dashboard Constructor Operates Through

Features of Dashboard Constructor

Personalize every dashboard aspect, from visuals to widgets, ensuring tailored experiences

Real-time, interactive data representations simplify complex information

Access dashboards anywhere with seamless responsiveness across devices.

Reliable security and scalability for handling large data volumes and business growth

Dashboard Constructor Features





Dashboard Constructor Version 3.0

Dashboards Constructor™ is a cutting-edge, fully customizable white label solution designed to help businesses like yours create stunning, interactive dashboards for business needs. With its user-friendly interface and powerful features, you can now effortlessly deliver data-driven insights.

www.deep-innovation.tech/dashboard-constructor







Geo Dashboard Constructor

The Geo Dashboards Constructor is a state-of-the-art tool for creating and customizing interactive dashboards efficiently. It integrates maps, graphs, and other data visualizations into a single, cohesive interface. It's a software designed specifically for customizing dashboards for geographical data visualization and analysis. Users can easily select components to build dashboards tailored to their needs or project specifications.

www.deep-innovation.tech/geo-dashboard




Interactive MindMap

The Mindmaps Service is an innovative tool for creating and customizing mindmaps with exceptional flexibility. Notably, the tool stands out with sector-specific segmentation, allowing users to analyze and visualize data within specific industry sectors for a more detailed perspective. Additionally, it enables the integration of various entity types in a single mindmap, offering valuable insights into complex business relationships and ecosystems. These advanced features make it invaluable for detailed data analysis and visualization.



www.deep-innovation.tech/mindmaps-constructor





Benchmark Interactive Tools

DKG's Benchmark Tool Pyramid is a powerful and flexible tool for data visualization and benchmarking in the oncology sector. It offers users the choice between 2D and 3D visualization for a comprehensive view of data. What sets DKG apart is its user-friendly Admin Panel, which facilitates customization through JSON file editing. his combination of user input capabilities and a robust Admin Panel makes DKG's Benchmark Tool Pyramid a standout choice for tailored benchmarking and data visualization needs.

www.deep-innovation.tech/benchmark-interactive




Complex Frameworks

DKG's Complex Frameworks tool is a sophisticated platform for understanding complex relationships and data evolution. The primary visualization area showcases interconnected nodes and paths that represent data entities and their relationships. A timeline slider empowers users to explore data evolution across different years with real-time updates. Interactivity is a key feature, allowing users to select nodes and paths for detailed insights.

Longovily Inventment Organizations	Longovity Worlth Tech and Asset Management		Longovty Fin Tech			
	Novel Retirement Plans and Robo-Retirement Man	estment Banks and Asset progenient Corporations	Age Friendy Banks	s Healthy Lifestyle Bonuses	Longevity Risk-Exposed Organizations	
Longevily Companies	Digital Brokers Nev	v-Gen Al-Driven Portfolio Management	Longevity Credit Unio	ns Providers of Reverse Mortgage for the USA	Corporate and Independent Pension Funds	
	Al-Oriven Advisory Services	Micro-Investments	Retree Employmen	f Providers of Equity Release for Europe		
Longevity-Focused VCs	Longevity Insurance and InsurTech Longevity Securification			Public (State) Persion Funds		
Longevity-Focused Family Offices	Pasons	Insurance and Insurfech	Securitization Service Pro	oviders Derivatives Providers	Pusic (state) Parales Forces	
	Disability Insurance and InsurTech Health	h Insurance and InsurTech	Government Rodier	. Clearing and Settlement	Annuity Providers	
Private Equity Funds	Big Data Actuarial Models and Al-Driven Premium Calculation	TimsurTech (Weanables)	Sevos	Sevoes		
	Wealth Insurance and InsurTech Auton	nated Claims Management	Trust Companies Rating Agencies National Healthcare Biddet			
Hedge Funds	Bridge Solutions to Neutralize Longevilly Risk Impact				National Health Care Guoget	
Accelerators and Incubators	Longevity Risk Reinsurance	Longevity R	isk Transfer	Actuarial Consulting Firms	Healthrane Providers	
	Longevity-Enhanced Annuities (GLAC	s) Persion C	Nerivatives Un	nderwriters (Banks and Asset Managers)	- Auto-Citie Providers	
		Novel Longevity Financ	ial System (Concepts)		
Longevity Investment Bank	Longevity Stock Exchange		Longevity Innovation Marketplace		Longevity Biomarkers for De-Risking	
Longevity Exchange-Traded Fund	Biological Age-Based Insurance		AgeTech-Friendly NeoBanks		Longevity Rating Agency	

www.deep-innovation.tech/complex-frameworks





3D Multidimensional Space


3D Multidimensional Space offers an innovative approach to visualizing complex data connections and hierarchies. It utilizes a cylindrical three-dimensional structure to represent entities, distinguishing between companies, investors, and funding rounds with distinct colors. What sets DKG apart is its Special Slider Filter, allowing users to filter visible entities based on specific criteria like capitalization or date ranges. The tool promotes interactive exploration, enabling users to zoom in on nodes for detailed information and providing panning and rotating features for comprehensive analysis.

www.deep-innovation.tech/3d-space



Complex Evolution Trees SaaS

Complex Evolution Trees SaaS, a sophisticated visualization tool designed for creating, managing, and analyzing evolutionary trees across various timescales. It is ideal for historians, biologists, and other researchers who require a visual representation of complex lineage or evolution data. With its intuitive interface and customizable features, users can effortlessly explore and dissect intricate connections within evolutionary data, making it an indispensable asset in uncovering the nuances of biological and historical evolution.



www.deep-innovation.tech/complex-evolution-trees





End-to-End Professional Platform System

End-to-End Professional Platform System is a cutting-edge custom tool designed to elevate businesses by seamlessly managing libraries of advanced visualizations. This comprehensive system boasts a sophisticated front end tool library, a robust database admin panel, and an array of powerful features to enhance data representation.

tools.dkv.global

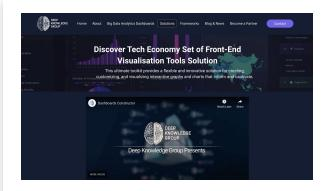


InvestTech Platform Application 1.0

InvestTech is a SaaS platform that enables users to invest in startups and other ventures with ease. Our platform leverages the power of machine learning to help users discover interesting investment opportunities that match their preferences and investment goals. Whether you're a seasoned investor or a novice looking to get started, our platform provides the tools and insights you need to make informed investment decisions.

www.deep-innovation.tech/investtech-saas







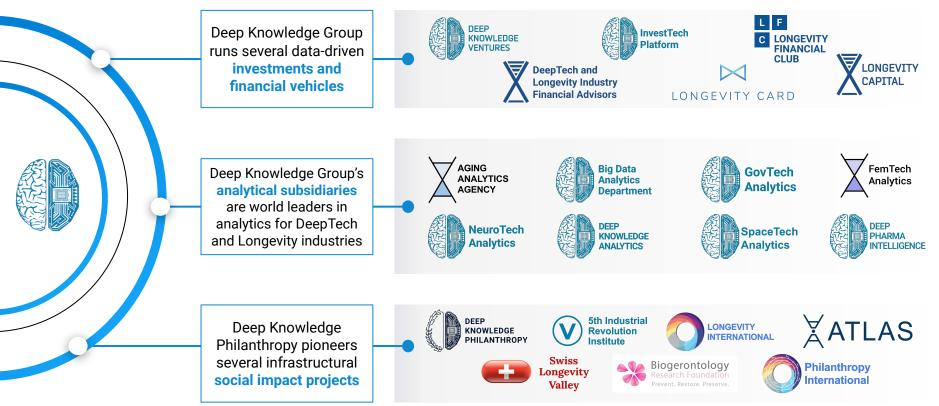
Tech Set of Front-End Visualisation Tools

Tech Economy Set of Front-End Visualisation Tools is a dynamic suite designed to redefine the way businesses interpret and present data. This cutting-edge tool places interactivity at its core, ensuring that every graph and chart tells a compelling story with a simple click. The seamless integration of diverse data sources empowers users to extract meaningful insights effortlessly. Moreover, its intuitive interface caters to both seasoned analysts and newcomers, fostering a collaborative environment for data-driven decision-making across all levels of expertise.

platform.ecosystem-map.info

About Deep Knowledge Group

<u>Deep Knowledge Group</u> is a consortium of commercial and non-profit organisations active on multiple fronts in the realm of DeepTech and Frontier Technologies (Al, Longevity, FinTech, GovTech, InvestTech), ranging from scientific research to investment, entrepreneurship, analytics, media, philanthropy, and more.



DKG Mission and Vision

Knowledge Group Deep has been committed since 2014 to the corporate thesis of DeepTech for social impact, techno-ethical business for social good, and the continual reinvestment of profits into the expansion of our core Data Science, Al and analytics assets and the refinement of our financial-ecosystemic development projects (which we see as the major tool driving our Group's further growth as a Data Science driven financial corporation with focus on Longevity and DeepTech).

Our unique approach lies in combining ecosystemic financial innovations with sophisticated AI and Data Science technology development for DeepTech and Longevity Industry analysis, benchmarking and forecasting.



DeepTech for the Next Generation of Tomorrow Today



Deep Knowledge Group

www.dkv.global products@dkv.global www.deep-innovation.tech/dashboards-constructor